THE ANNUAL QUALITY ASSURANCE REPORT OF THE IQAC

2011-12

Submitted to





विश्वविद्यालय अनुदान आयोग का स्वायत्त संस्थान

NATIONAL ASSESSMENT AND ACCREDITATION COUNCIL

An Autonomous Institution of the University Grants Commission P. O. Box. No. 1075, Opp: NLSIU, Nagarbhavi, Bangalore - 560 072 India

Submitted by

GOVERNMENT ARTS COLLEGE (MEN) KRISHNAGIRI – 635 001 TAMILNADU Affiliated to Periyar University, Salem – 635 011

The Annual Quality Assurance Report (AQAR) of the IQAC

All NAAC accredited institutions will submit an annual self-reviewed progress report to NAAC, through its IQAC. The report is to detail the tangible results achieved in key areas, specifically identified by the institutional IQAC at the beginning of the academic year. The AQAR will detail the results of the perspective plan worked out by the IQAC. (*Note: The AQAR period would be the Academic Year. For example, July 1, 2012 to June 30, 2013*)

Part - A

2011 - 2012 AQAR for the year I. Details of the Institution GOVERNMENT ARTS COLLEGE (MEN) 1.1 Name of the Institution CHENNAI MAIN ROAD 1.2 Address Line 1 Address Line 2 **KRISHNAGIRI** City/Town **TAMILNADU** State 635 001 Pin Code principalgacmen@gmail.com Institution e-mail address Contact Nos. Name of the Head of the Institution: Tel. No. with STD Code:

Mobile:

Name of the IQAC Co-ordinator:

Mobile:

IQAC e-mail address:

Prof. S. Sundaram

09443805359

TNCOGN12318

--

iqacgacmen@gmail.com

EC/35/278 Dt.28.02.2005

1.3 NAAC Track ID (For ex. MHCOGN 18879)

OR

1.4 NAAC Executive Committee No. & Date: (For Example EC/32/A&A/143 dated 3-5-2004. This EC no. is available in the right corner- bottom of your institution's Accreditation Certificate)

1.5 Website address:

www.gacmenkrishnagiri.org

Web-link of the AQAR:

For ex. http://www.ladykeanecollege.edu.in/AQAR2012-13.doc

1.6 Accreditation Details

SI No Cycle	Cruala	Crada	CCDA	Year of	Validity	
Sl. No.	Cycle	Grade	CGPA	Accreditation	Period	
1	1 st Cycle	C + +	68.25	28.02.2005	27.02.2010	
2	2 nd Cycle					
3	3 rd Cycle					
4	4 th Cycle					

1.7 Date of Establishment of IQAC :

DD/MM/YYYY

22.06.2011

1.8 Details of the previous year's AQAR submitted to NAAC after the latest Assessment and Accreditation by NAAC ((for example AQAR 2010-11submitted to NAAC on 12-10-2011)

i. AQAR for the year 2010 - 2011 submitted on

1.9 Institutional Status	/
University	State Central Deemed Private
Affiliated College	Yes No
Constituent College	Yes No
Autonomous college of UGC	Yes No
Regulatory Agency approved Institu	ntion Yes No
(eg. AICTE, BCI, MCI, PCI, NCI)	
Type of Institution Co-education	Men Women
Urban	Rural Tribal
Crouit	
Financial Status Grant-in-ai	d UGC 2(f) UGC 12B
Grant-in-aid	+ Self Financing Totally Self-financing
1.10 Type of Faculty/Programme	
Arts Science	Commerce Law PEI (Phys Edu)
TEI (Edu) Engineering	Health Science Management
Others (Specify)	
1.11 Name of the Affiliating University	y (for the Colleges)

1.12 Special status conferred by Central/ State Government-- UGC/CSIR/DST/DBT/ICMR etc

Autonomy by State/Central Govt. / Universi	ity		
University with Potential for Excellence		UGC-CPE	
DST Star Scheme		UGC-CE	
UGC-Special Assistance Programme		DST-FIST	
UGC-Innovative PG programmes		Any other (Specify)	
UGC-COP Programmes			

2. IQAC Composition and Activities

2.1 No. of Teachers	4
2.2 No. of Administrative/Technical staff	1
2.3 No. of students	NIL
2.4 No. of Management representatives	NIL
2.5 No. of Alumni	NIL
2. 6 No. of any other stakeholder and	2
community representatives	2
2.7 No. of Employers/ Industrialists	NIL
2.8 No. of other External Experts	NIL
2.9 Total No. of members	NIL
2.10 No. of IQAC meetings held	1

2.11 No. of meetings with various stakeholders: No. Faculty
Non-Teaching Staff Students Alumni Others
2.12 Has IQAC received any funding from UGC during the year? Yes No
2.13 Seminars and Conferences (only quality related)
(i) No. of Seminars/Conferences/ Workshops/Symposia organized by the IQAC
Total Nos. International National State Institution Level
(ii) Themes
2.14 Significant Activities and contributions made by IQAC

2.15 Plan of Action by IQAC/Outcome

The plan of action chalked out by the IQAC in the beginning of the year towards quality enhancement and the outcome achieved by the end of the year *

	Plan of Action		Achievements
A A	To introduce P.G courses in select departments. To utilize the UGC and state grants to equip laboratories and enrich	$\boldsymbol{\lambda}$	New PG courses such as M.A., Tamil, M.A., English, M.A., History, M.Sc., Chemistry and M.Sc., Computer science have been successfully introduced.
~	libraries. To motivate the staff in charge of various committees to discharge the duties assigned to them.	A	The fund Rs. 70,000 and Rs.50,000 received from the state government and UGC respectively have been used properly to equip the laboratories and enrich the general as well as department libraries of the college. A lot of subject oriented books have been purchased.
			The college council has carried out all the works pertaining to it efficiently- Admission,

	distribution of funds, various academic functions, redressal of staff grievances and the planning of academic related programmes.
	Nearly 77 outgoing students have been placed in prestigious positions in many reputed firms in and around Tamilnadu.
	The function of the Anti-Ragging committee and Anti-Ragging squad is remarkable. Many of the untoward incidents in this regard have been thwarted.
	The students grievance cell has brought many students to the normal stream of academic activities.
* Attach the Academic Calendar of the y	ear as Annexure

of the ye

2.15 Whether the AQAR was placed in statutory body Yes No
Management Syndicate Any other body
Provide the details of the action taken

Criterion – I

I. Curricular Aspects

Level of the Programme	Number of existing Programmes	Number of programmes added during the year	Number of self-financing programmes	Number of value added / Career Oriented programmes
PhD	2			
M.Phil	3			
PG	2			
UG	13			
PG Diploma				
Advanced Diploma				
Diploma				
Certificate				
Others				
Total	20			
Interdisciplinary				
Innovative				

1.1 Details about Academic Programmes

1.2 (i) Flexibility of the Curriculum: CBCS/Core/Elective option / Open options (ii) Pattern of programmes:

Pattern	Number of programmes
Semester	All the programmes
Trimester	
Annual	

1.3 Feedback from stakeholders* (On all aspects)	Alumni	Parents	Employers		Students]
Mode of feedback :	Online	Manual	Co-operatin	g sch	ools (for Pl	EI)	

*Please provide an analysis of the feedback in the Annexure

- 1.4 Whether there is any revision/update of regulation or syllabi, if yes, mention their salient aspects.
- 1.5 Any new Department/Centre introduced during the year. If yes, give details.

Criterion – II

2. Teaching, Learning and Evaluation

2.1 Total No. of	Total	Asst. Professors	Associate Professors	Professors	Others
permanent faculty	71	58	13		

32

2.2 No. of permanent faculty with Ph.D.

2.3 No. of Faculty Positions Recruited (R) and Vacant (V) during the year

Asst.		Associa	ite	Profes	sors	Others		Total	
Profes	sors	Profess	ors						
R	V	R	V	R	V	R	V	R	V
49									49

29

2.4 No. of Guest and Visiting faculty and Temporary faculty

2.5 Faculty participation in conferences and symposia:

No. of Faculty	International level	National level	State level
Attended	3	11	11
Presented papers	7	11	13
Resource Persons	1	7	11

2.6 Innovative processes adopted by the institution in Teaching and Learning:

- 2.7 Total No. of actual teaching days during this academic year
- 2.8 Examination/ Evaluation Reforms initiated by the Institution (for example: Open Book Examination, Bar Coding, Double Valuation, Photocopy, Online Multiple Choice Questions)

2.9	No. of faculty members involved in curriculum	5	5	5
	restructuring/revision/syllabus development	_		
	as member of Board of Study/Faculty/Curriculum Deve	lopment wor	kshop	

2.10 Average percentage of attendance of students

83

2.11 Course/Programme wise

distribution of pass percentage : : UG PASS PERCENTAGE

Title of the Programme	Total no. of students			Division		
Programme	appeared	Distinction %	I %	II %	III %	Pass %
TAMIL						52.78
B.Lit						98.27
ENGLISH						65.73
B.Com						68
BBA						67
BOTANY						52
CHEMISTRY						50
COMP. SCIENCE						74
HISTORY						45
MATHEMATICS						51
MICRO BIO.						35
PHYSICS						67.4
ZOOLOGY						59

PG PASS PERCENTAGE

Title of the Programme	Total no. of students	Division Distinction % I % II % III % F					
	appeared	Distinction %	I %	II %	III %	Pass %	
BOTANY						46.66	
MATHEMATICS						45	

2.12 How does IQAC Contribute/Monitor/Evaluate the Teaching & Learning processes :

2.13 Initiatives undertaken towards faculty development

Faculty / Staff Development Programmes	Number of faculty benefitted
Refresher courses	13
UGC – Faculty Improvement Programme	2
HRD programmes	
Orientation programmes	8
Faculty exchange programme	1
Staff training conducted by the university	
Staff training conducted by other institutions	1
Summer / Winter schools, Workshops, etc.	7
Others	5

2.14 Details of Administrative and Technical staff

Category	Number of Permanent Employees	Number of Vacant Positions	Number of permanent positions filled during the Year	Number of positions filled temporarily
Administrative Staff	15	18		
Technical Staff				

Criterion – III

3. Research, Consultancy and Extension

3.1 Initiatives of the IQAC in Sensitizing/Promoting Research Climate in the institution

3.2 Details regarding major projects

	Completed	Ongoing	Sanctioned	Submitted
Number	-	-	-	-
Outlay in Rs. Lakhs	-	-	-	-

3.3 Details regarding minor projects

	Completed	Ongoing	Sanctioned	Submitted
Number	1	1	-	-
Outlay in Rs. Lakhs	0.7	0.8	-	-

3.4 Details on research publications

	International	National	Others
Peer Review Journals	21	-	1
Non-Peer Review Journals	-	-	-
e-Journals	-	1	-
Conference proceedings	6	-	-

3.5 Details on Impact factor of publications:

0.5 to 2.995

h-index

7

Nos. in SCOPUS 7

3.6 Research funds sanctioned and received from various funding agencies, industry and other organisations

Average

Nature of the Project	Duration Year	Name of the funding Agency	Total grant sanctioned	Received
Major projects				
Minor Projects		UGC	1.5	1.5
Interdisciplinary Projects				
Industry sponsored				
Projects sponsored by the University/ College				
Students research projects (other than compulsory by the University)		TANSCHE	15000	15000
Any other(Specify)				
Total				

3.7 No. of books published i)	With ISB	SN No	0. 2	Chapters is	n Edite	ed Bo	oks 2	
ii) Without ISBN No.3.8 No. of University Departments receiving funds from								
5.6 T(6. 6) Oniversity Departine		ing n						
UGO	C-SAP	-	CAS _		DST-F	FIST	-	
DPE	2			·	DBT S	Schem	ne/funds -	
3.9 For colleges Auto	onomy	-	CPE		DBT S	Star So	cheme _	
INS	PIRE _	-	CE _		Any O	ther (specify)	
3.10 Revenue generated through	n consulta	ancy	-					
3.11 No. of conferences	Level		International	National	S	tate	University	College
organized by the	Numbe	er	-	-		-	-	-
Institution			-	-		-	-	-
3.12 No. of faculty served as ex3.13 No. of collaborations	-	-		e persons National	14]	Any other	
			-					-
3.14 No. of linkages created dur	ring this y	/ear	-					
3.15 Total budget for research for	or current	t year	in lakhs :					-
From Funding agency		From	m Management	of Univers	sity/Co	llege	-	
Total _								
3.16 No. of patents received thi	s vear		ma of Datant			Num	ahar	
			pe of Patent	Applied		Nun		
		Natic	onal	Granted		-	-	
		Interi	national	Applied		-		
	F			Granted Applied		-		
		Com	mercialised	Granted		-	-	

3.17 No. of research awards/ recognitions received by faculty and research fellows Of the institute in the year

Total	International	National	State	University	Dist	College
8	5	1	2	-	-	-

3.18 No. of faculty from the Institution who are Ph. D. Guides and students registered under them

3.19 No. of Ph.D. awarded by faculty from the Institution

3.20 No. of Research scholars receiving the Fellowships (Newly enrolled + existing ones)

17

23

1

	JRF	-	SRF _	Project Fellows	-	Any other	-
3.21 No.	of students	Participated	l in NSS events:	_			
				University level		State level	
				National level		International level	
3.22 No.	of student	s participate	d in NCC events	::			
				University level	_	State level	-
				National level	-	International level	-
3.23 No.	of Awards	s won in NS	S:				
				University level		State level	
				National level		International level	
3.24 No.	of Awards	s won in NC	C:				
				University level	-	State level	-
				National level	-	International level	-

3.25 No. of Extension activities organized

University forum	College forum		
NCC	NSS	Any other	

3.26 Major Activities during the year in the sphere of extension activities and Institutional Social Responsibility

NSS ACTIV	NSS ACTIVITIES : 2011-12							
21.06.2011	Campus Cleaning	200	-					
18.07.2011	Health and Awareness Programme	250	Dr.K.Rajaji					
15.08.2011	Independence day	All the NSS students	Principal					
08.09.2011	. International Literacy Day	All the Students	Principal					
15.09.2011	International Peace Day	All the Students	Principal					
28.09.2011	AIDS Awareness	All the Students	Mr.Sudalaimuthu					
02.10.2011	Celebration of Gandhi Jayanthi	All the NSS students	Principal, I/C					
20.10.2011	Exam Preparation Guidance	All the NSS students	NSS POs					
07.12.2011	Flag Day	100	Communal Harmony					
10.12.2011	Human Rights Day	250	Prof. S.Sundaram					
25.01.2012	National Voters Day	All the NSS students	Principal					
26.01.2012	Republic Day	All the NSS Students	Principal, GAC(M).					
09.02.2012	Road Safety Awareness Rally		RTO, Krishnagiri					
17.02.2012-	NSS Special Camp	150	Adopted Villages					
23.02.2012		150	Adopted vinages					
08.03.2012	International Women Day	All the Girl Students	Principal					
20.03.2012	Illicit Alcohol Awareness Rally	150	Dist. Collector,					
20.03.2012	Then Aconol Awareness Kally		Krishnagiri					
07.04.2012	World Health Day	200	Dr.Asokkumar					

RED RIBBON CLUB (RRC)

YEAR	NATURE OF PROGRAMME	PLACE	PRESIDED BY	TARGET GROUP
22.01.2011	Blood Donation Camp	Govt. Arts College for Men	Principal, RRC Mr. Arul and Dr. Thara selvaraj	I st Year RRC Students
17.02.2012	One day Orientation – Celebrating Life	Periyar University, Salem	RRC-Co ordinator, Periyar University, Salem	RRC – PO

Youth Red Cross (YRC)

➤ 13-07-2011, YRC- Inaugural Day, Enlightening and enrolling new comers (1st year students) as YRC Volunteers

- 13-07-2011 to 20-07-2011, Personality Development Programme, organized by YRC Krishnagiri district Organizer and Junior Chambers Krishnagiri @ Govt Arts College for Men, Krishnagiri
- 5-08-2011, YRC Geneva Convention Day Competition, organized by YRC Krishnagiri district Organizer @ Govt Arts College for Men, Krishnagiri
- 09-09-2011, Road safety seminar, by Mr. C. Arunachallam, Retd. Head Master, Chairman, Road Safety Association, Salem, organized by YRC Krishnagiri district Organizer
- 22-10-2011, Health Care- Communal diseases Awareness program (District level), organized by YRC Krishnagiri
- 23-10-2011, Tree plantation, organized by YRC Krishnagiri district Organizer @ Govt Arts College for Men, Krishnagiri
- 20-01-2012, Thai Pusam festival, organized by YRC Krishnagiri district Organizer @ Govt Arts College for Men, Krishnagiri.
- 04-02-2012, Blood Donation Camp was organized with the help of Govt Head Quarters Hospital-Krishnagiri @ Govt Arts College for Men, Krishnagiri
- 12-03-2012, One day district level student seminar on Harnessing Youth Power or Excellence, organized by YRC Krishnagiri district Organizer @ Govt Arts College for Men, Krishnagiri

21-05-2012, Seminar on **Child Labour and Child Marriage in Krishnagiri District level**, Organized by Govt Arts College for Men, Krishnagiri

Criterion – IV

4. Infrastructure and Learning Resources

4.1 Details of increase in infrastructure facilities:

Facilities	Existing	Newly created	Source of Fund	Total
Campus area				
Class rooms				
Laboratories				
Seminar Halls				
No. of important equipments purchased $(\geq 1-0 \text{ lakh})$ during the current year.				
Value of the equipment purchased during the year (Rs. in Lakhs)				
Others				

4.2 Computerization of administration and library

4.3 Library services:

	Existing		Newly	added	Total	
	No.	Value	No.	Value	No.	Value
Text Books	48705		507	112445	49212	
Reference Books						
e-Books						
Journals						
e-Journals						
Digital Database						
CD & Video	-					
Others (specify)						

4.4 Technology up gradation (overall)

	Total Computers	Computer Labs	Internet	Browsing Centres	Computer Centres	Office	Depart- ments	Others
Existing	21	2						
Added	25	0						
Total	46	2						

4.5 Computer, Internet access, training to teachers and students and any other programme for technology upgradation (Networking, e-Governance etc.)



- 4.6 Amount spent on maintenance in lakhs :
 - i) ICT
 - ii) Campus Infrastructure and facilities
 - iii) Equipments
 - iv) Others

0.15	
0.20	

Total :

Criterion – V 5. Student Support and Progression

5.1 Contribution of IQAC in enhancing awareness about Student Support Services

5.2 Efforts made by the institution for tracking the progression



- - Men Women

	Last Year							Т	his Yea	ır	
Genera	SC	ST	OBC	Physically Challenged	Total	General	SC	ST	OBC	Physically Challenged	

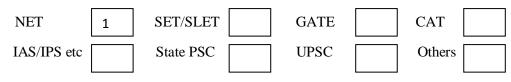
Demand ratio

Dropout %

5.4 Details of student support mechanism for coaching for competitive examinations (If any)



5.5 No. of students qualified in these examinations



5.6 Details of student counselling and career guidance

S.No.	Date	Programme	Conducted by
1	18.01.2012	Stress Management, Body	Mr. S. Sundaram, Associate
		Language & Positive Attitude	Professor & Head, Dept. of
			Physics
2	22.01.2012	Resume Preparation &	Ms. Saritha, Asst. Professor of
		Communication skills	English
3	06/02/2012	Emerging Technology in the	Mr. Balaji.V, Manager-Mktg,
		field of IT	Jetking infotrain ltd
			Shivaji Nagar, Bangaluru
4	15.02.2012	Interview skills	Mr. M. Venkatachalam, Asst.
			Professor of Chemistry
5	06.03.2012	Time Management	Mr. M. Saravanan Balaraman,
			Deltamatics, Chennai.

No. of students benefitted



5.7 Details of campus placement

	Off Campus		
Number of Organizations Visited	Number of Students Participated	Number of Students Placed	Number of Students Placed
WIPRO TECHNOLOGIES	61		1
TCS	85		6
TVS-Haritha Seating Co Hosur	17		5
SRM Hotel Management - Chennai	55		2
Apollo Pharmacy _ Bangaluru	55		2
Polyhouse India (Rubber) Pvt. Ltd Chennai	55		3
Shopper Stop -	55		4

Bangaluru			
Approach Corporate - Chennai	55		9
ALSH Technology - Chennai	55		1
Agro Industry – Kri - 1	2		1
		TOTAL	34

5.8 Details of gender sensitization programmes

5.9 Students Activities

5.9.1 No. of students participated in Sports, Games and other events

	State/ University level	109	National level	-	International level	-
	No. of students participa	ted in cul	tural events			
	State/ University level	-	National level	-	International level	-
5.9.2	No. of medals /awards w	on by stu	idents in Sports, 0	Games and	l other events	
Sports	: State/ University level		National level		International level	
Cultura	l: State/ University level		National level		International level	

S.No	Date	Team	Venue	Placement
1	05.08.2011	Cross Country	KSR Arts and Science College,	Participated
1	03.08.2011	Race	Thiruchankodu	
2	16.08.2011 to	Cricket	Periyar University	Participated
2	21.08.2011	CIICKEI	Salem	
3	23.08.2011 to	Shuttle	Sri Vijay Vidhalaya College,	Participated
5	24.08.2011	Shuttle	Dharmapuri	
4	17.09.2011 to	Kho Kho	Thiruvalluvar Govt Arts College,	Participated
4	18.09.2011		Rasipuram	
5	21.09.2011 to	Foot Ball	Periyar University	Participated
3	23.09.2011	FOOL Dall	Salem	
6	12.10.2011 to	Athletics	MGR Arts and Science College,	Participated
6	14.10.2011	Athletics	Hosur	_
7	15.10.2011 to	Valley Dall	Sengunthar Arts And Science	Participated
/	16.10.2011	Volley Ball	College, Thiruchangode	_
8	22.10.2011 to	Kabadi	SSM College of Arts and Science,	Participated
8	24.10.2011	Kabadi	Komarapalayam	_
9	14.12.2011	Teakwondo	Govt Arts College Men, Krishnagiri	Participated
10	10.01.2012 to	Inda	Selvam Arts and Science College,	Participated
10	11.01.2012	Judo	Namakkal	1

5.10 Scholarships and Financial Support

	Number of students	Amount
Financial support from institution		
Financial support from government		
Financial support from other sources		
Number of students who received International/ National recognitions		

5.11 Student organised / initiatives

Fairs	: State/ University level		National level	International level	
Exhibition	n: State/ University level		National level	International level	
5.12 No	of social initiatives under	rtaken by	the students		
5.13 Majo	or grievances of students (i	f any) red	ressed:	 	

Criterion – VI

6. Governance, Leadership and Management

6.1 State the Vision and Mission of the institution

6.2 Does the Institution has a management Information System

- 6.3 Quality improvement strategies adopted by the institution for each of the following:
 - 6.3.1 Curriculum Development
 - 6.3.2 Teaching and Learning
 - 6.3.3 Examination and Evaluation
 - 6.3.4 Research and Development

6.3.5 Library, ICT and physical infrastructure / instrumentation

6.3.6 Human Resource Management



6.3.7 Faculty and Staff recruitment

6.3.8 Industry Interaction / Collaboration

6.3.9 Admission of Students



6.4 Welfare schemes for

Teaching	
Non teaching	
Students	

No

6.5 Total corpus fund generated

6.6 Whether annual financial audit has been done Yes

6.7 Whether Academic and Administrative Audit (AAA) has been done?

Audit Type	External		Internal	
	Yes/No	Agency	Yes/No	Authority
Academic				
Administrative				

6.8 Does the University/ Autonomous College declares results within 30 days?

For UG Programmes	Yes
-------------------	-----

No

No

For PG Programmes	Yes	
-------------------	-----	--

6.9 What efforts are made by the University/ Autonomous College for Examination Reforms?

6.10 What efforts are made by the University to promote autonomy in the affiliated/constituent colleges?

- 6.11 Activities and support from the Alumni Association
- 6.12 Activities and support from the Parent Teacher Association

6.13 Development programmes for support staff

6.14 Initiatives taken by the institution to make the campus eco-friendly

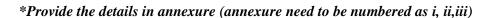
Criterion – VII

7. Innovations and Best Practices

7.1 Innovations introduced during this academic year which have created a positive impact on the functioning of the institution. Give details.

7.2 Provide the Action Taken Report (ATR) based on the plan of action decided upon at the beginning of the year

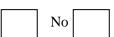
7.3 Give two Best Practices of the institution (please see the format in the NAAC Self-study Manuals)



Yes

7.4 Contribution to environmental awareness / protection

7.5 Whether environmental audit was conducted?



7.6 Any other relevant information the institution wishes to add. (for example SWOT Analysis)

8. Plans of institution for next year

Name	Name
Signature of the Coordinator, IQAC	Signature of the Chairperson, IQAC

Annexure I

Abbreviations:

CAS	-	Career Advanced Scheme
CAT	-	Common Admission Test
CBCS	-	Choice Based Credit System
CE	-	Centre for Excellence
COP	-	Career Oriented Programme
CPE	-	College with Potential for Excellence
DPE	-	Department with Potential for Excellence
GATE	-	Graduate Aptitude Test
NET	-	National Eligibility Test
PEI	-	Physical Education Institution
SAP	-	Special Assistance Programme
SF	-	Self Financing
SLET	-	State Level Eligibility Test
TEI	-	Teacher Education Institution
UPE	-	University with Potential Excellence
UPSC	-	Union Public Service Commission
